Product data sheet

1. General description

High-voltage switching diode, encapsulated in an ultra small SOD523 (SC-79) flat lead Surface-Mounted Device (SMD) plastic package.

2. Features and benefits

- High switching speed: t_{rr} ≤ 50 ns
- High reverse voltage: V_R ≤ 300 V
- Repetitive peak forward current: I_{FRM} ≤ 1 A
- Ultra small SMD plastic package
- Qualified according to AEC-Q101 and recommended for use in automotive applications

3. Applications

- · High-speed switching
- High-voltage switching

4. Quick reference data

Table 1. Quick reference data

Symbol	Parameter	Conditions		Min	Тур	Max	Unit
I _F	forward current	T _{sp} ≤ 90 °C	[1]	-	-	250	mA
V_{RRM}	repetitive peak reverse voltage	T _j = 25 °C		-	-	300	V
V_R	reverse voltage			-	-	300	V
V _F	forward voltage	I_F = 100 mA; t_p = 300 μs; δ = 0.02; pulsed; T_{amb} = 25 °C		-	0.95	1.1	V
I _R	reverse current	V _R = 250 V; T _{amb} = 25 °C		-	30	150	nA
t _{rr}	reverse recovery time	I_F = 30 mA; I_R = 30 mA; R_L = 100 Ω; $I_{R(meas)}$ = 3 mA; T_{amb} = 25 °C		-	16	50	ns

^[1] T_{sp} is the solder point temperature at the soldering point of the cathode tab.

5. Pinning information

Table 2. Pinning information

Pin	Symbol	Description	Simplified outline	Graphic symbol
1	K	cathode		
2	A	anode	1 2	K -
			SC-79 (SOD523)	



High-voltage switching diode

6. Ordering information

Table 3. Ordering information

Type number	Package						
	Name	Description	Version				
BAS521-Q	SC-79	plastic, surface-mounted package; 2 leads; 1.2 mm x 0.8 mm x 0.6 mm body	SOD523				

7. Marking

Table 4. Marking codes

Type number	Marking code
BAS521-Q	L4

8. Limiting values

Table 5. Limiting values

In accordance with the Absolute Maximum Rating Sytem (IEC 60134).

Symbol	Parameter	Conditions		Min	Max	Unit
V _{RRM}	repetitive peak reverse voltage	T _j = 25 °C		-	300	V
V_R	reverse voltage			-	300	V
I _F	forward current	T _{sp} ≤ 90 °C	[1]	-	250	mA
I _{FSM}	non-repetitive peak forward current	t_p = 1 μs; square wave; $T_{j(init)}$ = 25 °C		-	4.5	A
I _{FRM}	repetitive peak forward current	$t_p = 1 \text{ ms}; \delta = 0.25$		-	1	A
P _{tot}	total power dissipation	T _{sp} ≤ 90 °C	[1] [2]	-	500	mW
Tj	junction temperature			-	150	°C
T _{amb}	ambient temperature			-65	150	°C
T _{stg}	storage temperature			-65	150	°C

^[1] T_{sp} is the solder point temperature at the soldering point of the cathode tab.

9. Thermal characteristics

Table 6. Thermal characteristics

Symbol	Parameter	Conditions		Min	Тур	Max	Unit
$R_{th(j-a)}$	thermal resistance from junction to ambient	In free air	[1] [2]	-	-	500	K/W
R _{th(j-sp)}	thermal resistance from junction to solder point		[3]	-	-	120	K/W

^[1] Device mounted on an FR4 PCB, single-sided copper, tin-plated and standard footprint.

^[2] Reflow soldering is the only recommended soldering method.

^[2] Reflow soldering is the only recommended soldering method.

^[3] Soldering point of cathode tab.

High-voltage switching diode

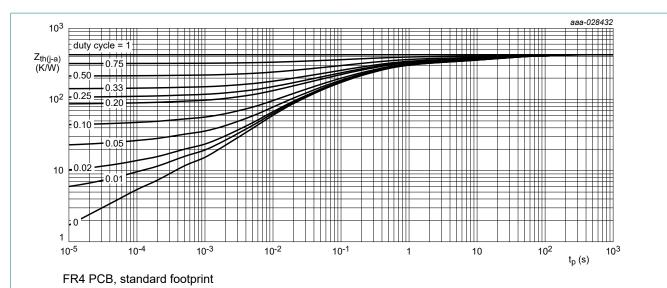


Fig. 1. Transient thermal impedance from junction to ambient as a function of pulse duration; typical values

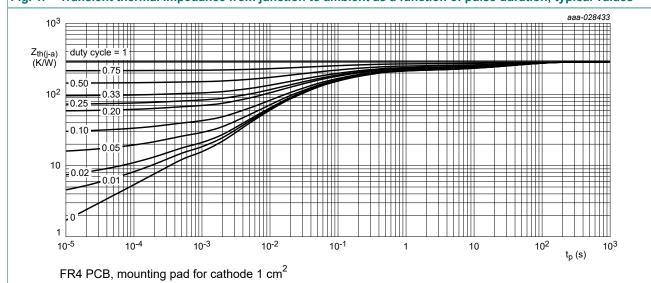


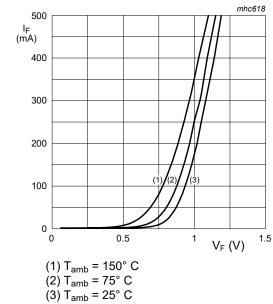
Fig. 2. Transient thermal impedance from junction to ambient as a function of pulse duration; typical values

10. Characteristics

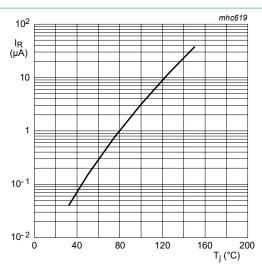
Table 7. Characteristics

Symbol	Parameter	Conditions	Min	Тур	Max	Unit
$V_{(BR)R}$	reverse breakdown voltage	I _R = 100 μA; T _{amb} = 25 °C	300	340	-	V
V _F	forward voltage	I_F = 100 mA; t_p = 300 μs; δ = 0.02; pulsed; T_{amb} = 25 °C	-	0.95	1.1	V
I _R	reverse current	V _R = 250 V; T _{amb} = 25 °C	-	30	150	nA
		V _R = 250 V; T _{amb} = 150 °C	-	40	100	μΑ
C _d	diode capacitance	V _R = 0 V; f = 1 MHz; T _{amb} = 25 °C	-	0.4	5	pF
t _{rr}	reverse recovery time	I_F = 30 mA; I_R = 30 mA; R_L = 100 Ω; $I_{R(meas)}$ = 3 mA; T_{amb} = 25 °C	-	16	50	ns

High-voltage switching diode

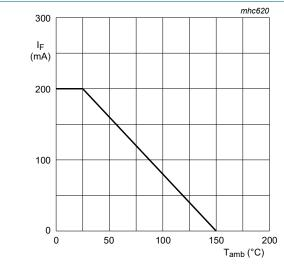


Forward current as a function of forward Fig. 3. voltage; typical values

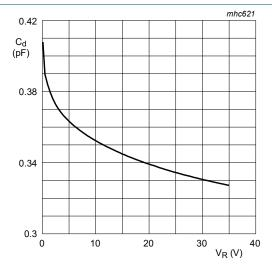


 $V_R = V_{Rmax}$

Fig. 4. Reverse current as a function of junction temperature; typical values



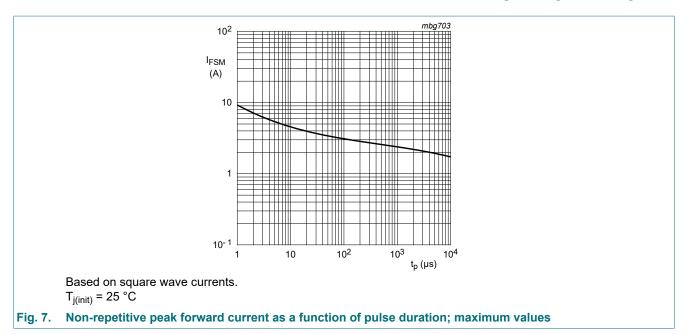
Forward current as a function of ambient temperature; derating curve



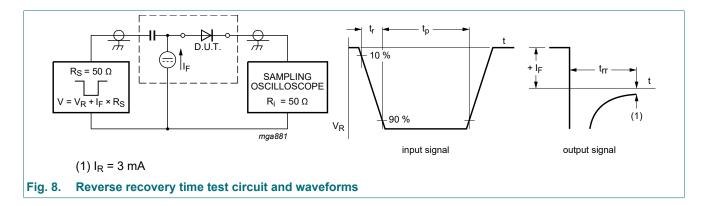
f = 1 MHz T_{amb} = 25 °C

Diode capacitance as a function of reverse Fig. 6. voltage; typical values

High-voltage switching diode



11. Test information

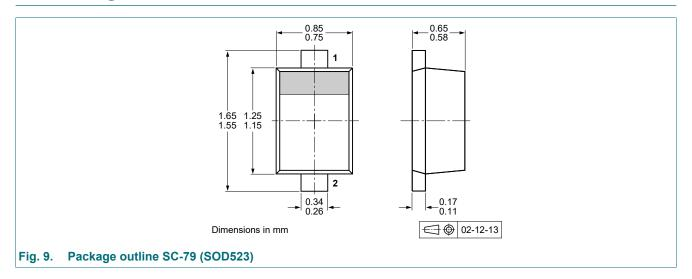


Quality information

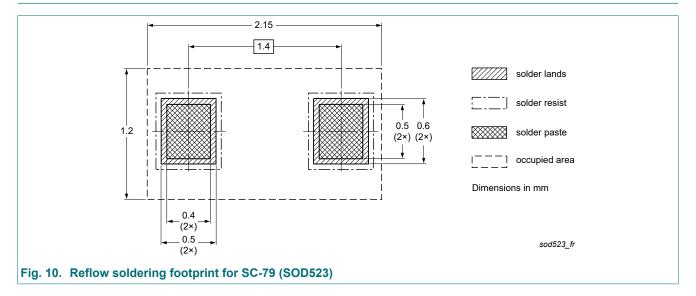
This product has been qualified in accordance with the Automotive Electronics Council (AEC) standard *Q101 - Stress test qualification for discrete semiconductors*, and is suitable for use in automotive applications.

High-voltage switching diode

12. Package outline



13. Soldering



High-voltage switching diode

14. Revision history

Table 8. Revision history

Data sheet ID	Release date	Data sheet status	Change notice	Supersedes
BAS521-Q v.1	20220615	Product data sheet	-	-

High-voltage switching diode

15. Legal information

Data sheet status

Document status [1][2]	Product status [3]	Definition
Objective [short] data sheet	Development	This document contains data from the objective specification for product development.
Preliminary [short] data sheet	Qualification	This document contains data from the preliminary specification.
Product [short] data sheet	Production	This document contains the product specification.

- Please consult the most recently issued document before initiating or completing a design.
- [2] The term 'short data sheet' is explained in section "Definitions".
- The product status of device(s) described in this document may have changed since this document was published and may differ in case of multiple devices. The latest product status information is available on the internet at https://www.nexperia.com.

Definitions

Draft — The document is a draft version only. The content is still under internal review and subject to formal approval, which may result in modifications or additions. Nexperia does not give any representations or warranties as to the accuracy or completeness of information included herein and shall have no liability for the consequences of use of such information.

Short data sheet — A short data sheet is an extract from a full data sheet with the same product type number(s) and title. A short data sheet is intended for quick reference only and should not be relied upon to contain detailed and full information. For detailed and full information see the relevant full data sheet, which is available on request via the local Nexperia sales office. In case of any inconsistency or conflict with the short data sheet, the full data sheet shall prevail.

Product specification — The information and data provided in a Product data sheet shall define the specification of the product as agreed between Nexperia and its customer, unless Nexperia and customer have explicitly agreed otherwise in writing. In no event however, shall an agreement be valid in which the Nexperia product is deemed to offer functions and qualities beyond those described in the Product data sheet.

Disclaimers

Limited warranty and liability — Information in this document is believed to be accurate and reliable. However, Nexperia does not give any representations or warranties, expressed or implied, as to the accuracy or completeness of such information and shall have no liability for the consequences of use of such information. Nexperia takes no responsibility for the content in this document if provided by an information source outside of Nexperia.

In no event shall Nexperia be liable for any indirect, incidental, punitive, special or consequential damages (including - without limitation - lost profits, lost savings, business interruption, costs related to the removal or replacement of any products or rework charges) whether or not such damages are based on tort (including negligence), warranty, breach of contract or any other legal theory.

Notwithstanding any damages that customer might incur for any reason whatsoever, Nexperia's aggregate and cumulative liability towards customer for the products described herein shall be limited in accordance with the Terms and conditions of commercial sale of Nexperia.

Right to make changes — Nexperia reserves the right to make changes to information published in this document, including without limitation specifications and product descriptions, at any time and without notice. This document supersedes and replaces all information supplied prior to the publication hereof.

Suitability for use in automotive applications — This Nexperia product has been qualified for use in automotive applications. Unless otherwise agreed in writing, the product is not designed, authorized or warranted to be suitable for use in life support, life-critical or safety-critical systems or

equipment, nor in applications where failure or malfunction of an Nexperia product can reasonably be expected to result in personal injury, death or severe property or environmental damage. Nexperia and its suppliers accept no liability for inclusion and/or use of Nexperia products in such equipment or applications and therefore such inclusion and/or use is at the customer's own risk.

Quick reference data — The Quick reference data is an extract of the product data given in the Limiting values and Characteristics sections of this document, and as such is not complete, exhaustive or legally binding.

Applications — Applications that are described herein for any of these products are for illustrative purposes only. Nexperia makes no representation or warranty that such applications will be suitable for the specified use without further testing or modification.

Customers are responsible for the design and operation of their applications and products using Nexperia products, and Nexperia accepts no liability for any assistance with applications or customer product design. It is customer's sole responsibility to determine whether the Nexperia product is suitable and fit for the customer's applications and products planned, as well as for the planned application and use of customer's third party customer(s). Customers should provide appropriate design and operating safeguards to minimize the risks associated with their applications and products.

Nexperia does not accept any liability related to any default, damage, costs or problem which is based on any weakness or default in the customer's applications or products, or the application or use by customer's third party customer(s). Customer is responsible for doing all necessary testing for the customer's applications and products using Nexperia products in order to avoid a default of the applications and the products or of the application or use by customer's third party customer(s). Nexperia does not accept any liability in this respect.

Limiting values — Stress above one or more limiting values (as defined in the Absolute Maximum Ratings System of IEC 60134) will cause permanent damage to the device. Limiting values are stress ratings only and (proper) operation of the device at these or any other conditions above those given in the Recommended operating conditions section (if present) or the Characteristics sections of this document is not warranted. Constant or repeated exposure to limiting values will permanently and irreversibly affect the quality and reliability of the device.

Terms and conditions of commercial sale — Nexperia products are sold subject to the general terms and conditions of commercial sale, as published at http://www.nexperia.com/profile/terms, unless otherwise agreed in a valid written individual agreement. In case an individual agreement is concluded only the terms and conditions of the respective agreement shall apply. Nexperia hereby expressly objects to applying the customer's general terms and conditions with regard to the purchase of Nexperia products by customer.

No offer to sell or license — Nothing in this document may be interpreted or construed as an offer to sell products that is open for acceptance or the grant, conveyance or implication of any license under any copyrights, patents or other industrial or intellectual property rights.

Export control — This document as well as the item(s) described herein may be subject to export control regulations. Export might require a prior authorization from competent authorities.

Translations — A non-English (translated) version of a document is for reference only. The English version shall prevail in case of any discrepancy between the translated and English versions.

Trademarks

Notice: All referenced brands, product names, service names and trademarks are the property of their respective owners.

BAS521-0

High-voltage switching diode

Contents

1.	General description	. 1
2.	Features and benefits	. 1
3.	Applications	. 1
4.	Quick reference data	. 1
5.	Pinning information	. 1
6.	Ordering information	.2
7.	Marking	. 2
8.	Limiting values	. 2
9.	Thermal characteristics	. 2
10.	Characteristics	. 3
11.	Test information	. 5
12.	Package outline	. 6
13.	Soldering	. 6
14.	Revision history	7
	Legal information	

For more information, please visit: http://www.nexperia.com
For sales office addresses, please send an email to: salesaddresses@nexperia.com
Date of release: 15 June 2022

9/9

[©] Nexperia B.V. 2022. All rights reserved